

GRADE 3

English Summer Break Homework





Animals in Danger

Discover and care for the wildlife around you. Find out about any one animal of your country that is in danger. Complete the fact file given below.

Caring for these creatures can be simple! Suggest few ways that you think would help.

	FACTFILE
_	
The ani	mal that I have been finding out abou is
Where it	
	a la dancer
why it is	s in danger:
What is	being done about it?:
Interest	ing facts:

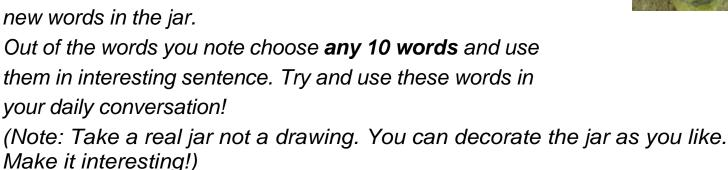


SHORT READS

'One of the most delicious pleasures in life is Reading in complete Silence.'

Pick up any Short Reads: newspaper, magazine or a story card (of your choice) read it carefully. Pick out the new words you come across, try to infer their meaning or look up their meanings in the dictionary.

Now, make your **Own Vocabulary Jar**, with all the new words noting down the words and their meanings. Keep collecting the new words in the jar.









READING PROJECT

We have got a collection of books for you to read. We have enclosed a list of books for your ward as well as mothers to read. When children see their mothers reading from a book, they will get more inspired. Students can read a book of their choice from the list provided and draw their favourite character on an A4 size sheet. Write any 7 character traits (using adjectives) of your favourite character from the book.









Create your poem on an A4 size sheet: You can write "I Wish" poem.

I Wish poem could be about 8 to 10 lines long. Each sentence begins with 'I wish' and continues with wishful ideas. Try to bring in rhyming scheme though it is not compulsory.

Here is an example for the same:

Eg : I wish I could Swim. I wish I had an older sister.

I wish I had no homework todo.


I wish I knew how to bake a cake.

I wish I could fly like a bird.

I wish there were no homeless people.

I wish my mommy did not have to work so hard.

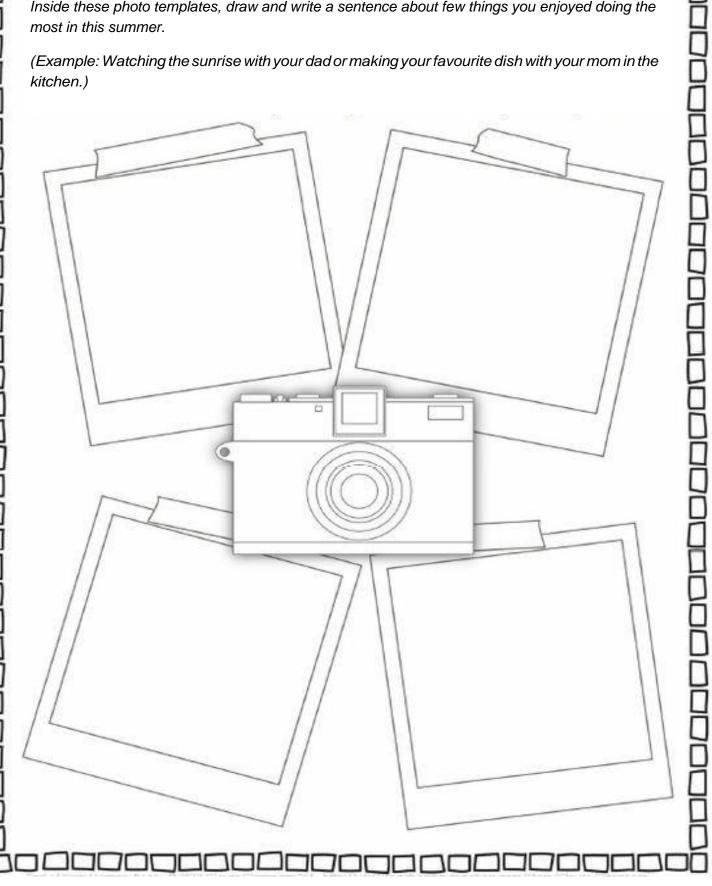
I wish we could celebrate The Children's Day everyday!





kitchen.)


Inside these photo templates, draw and write a sentence about few things you enjoyed doing the most in this summer. (Example: Watching the sunrise with your dad or making your favourite dish with your mom in the



Places I will go.

Due to lockdown, we are unable to travel to our favourite places. Imagine about the place you would like to go after the things normalize. Plan your trip and write about it.

- Where would you like togo?
- What do you like about the place you have chosen?
- What places will you visit?
- What would you take with you?
- You can add your own details.



I Believe!

Write about your favourite fruit, vegetable and dessert. Give a reason to tell, why you like it!

0000	I believe	0000
ŏ	The best fruit is	ŏ
0000	hacausa	00
000		000
000000000000000000000000000000000000000	I believe The best fruit is because The best vegetable is because The best dessert is because Decoooooooooooooooooooooooooooooooooooo	000000
000000	because	000000
000000	The best dessert is	00000
000000	because	00000
0000	00000000000000000000000000000000000000	00000

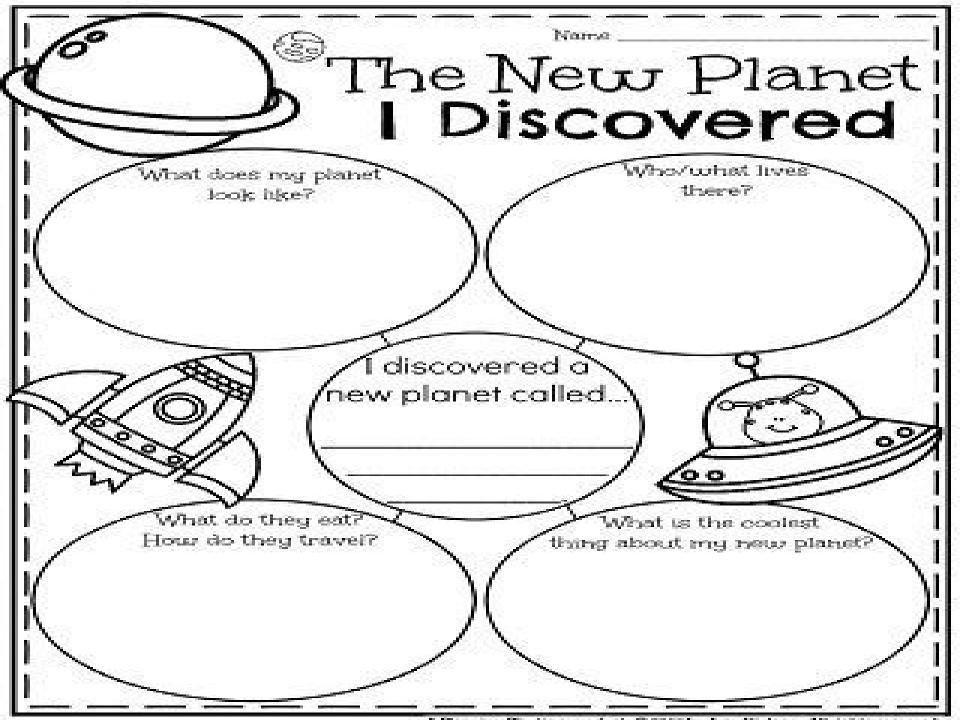


A REAL HERO CAN SAVE THE WORLD !!

Activities

- I use a bucket for bathing instead of shower.
- I turn off the tap while brushing my teeth.
- I use water cans for watering plants.
- I treat animals with kindness.
- I throw trash in the bin.
- I avoid listening loud music.
- I use paper bags to store things.
- I use both sides of paper.
- I plant a tree.
- I turn off lights ,computer ,T V when not in use.

					iys				
1	2	3	4	5	6	7	8	9	10
					<u>.</u>				
	<u></u>				<u></u>				-
			20 B		<u> </u>				





GRADE-3 SCIENCE EXPERIMENT How does a seed become a plant ?

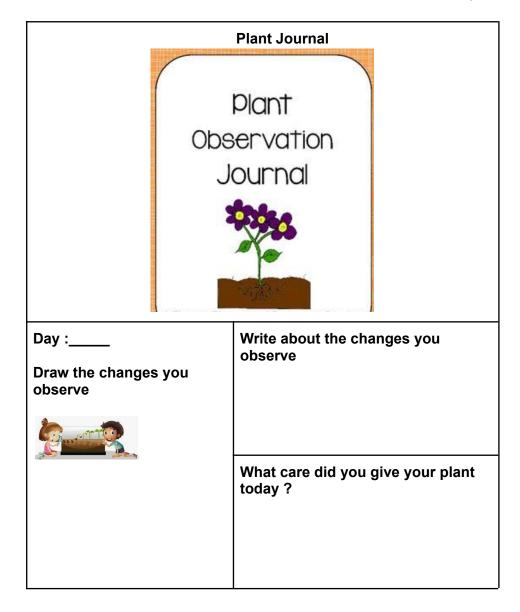


Watching seeds grow is an amazing activity. This experiment will give an opportunity to see up close how a seed grows into a plant . What would actually be happening under the ground!

Follow the given steps to germinate a seed and write down your observation

Steps for germination

- Take a pot or disposal glass
- Make a small hole at the bottom of it.
- Fill it with soil
- Sow some rajma or gram (any) seeds in it
- Water it daily and keep it in fresh air.



Now make a Plant Journal in an A-4 size colour sheet and write your observation

Maths Holiday Homework

- I. Snakes and ladders
- Create your own snakes and ladders chart using 4 digit numbers.
- You may pick up any one of the series of your favourite four digit numbers.
- For example you may start from 1,001 to 1,100 or 1201 to 1300 etc.
- Make it colourful and creative
- II. Finish practicing worksheet 2 and 3 of chapter
 1 and attempt Experiential learning activity
 given on page no. 28

Hindi Holiday Homework

घर के अंदर खेले जाने वाले खेल और घर के बाहर खेले जाने वाले तीन-तीन खेलों के चित्र चिपकाकर उनके नाम लिखो एवं हमारे जीवन में खेलों का क्या महत्त्व है 150 शब्दों में लिखो।

• Create first page (A-4) as a cover page with following headings:

*Name

*Class & Section:

*Your photo

*Name of your Hindi teacher.

*Session-2021-22

To keep in your Hindi Portfolio Folder.

• It should be very well decorated as it carries marks, So make it more attractive.

Note : All Portfolio work to be done in A4 size Sheet and properly kept in Folder.